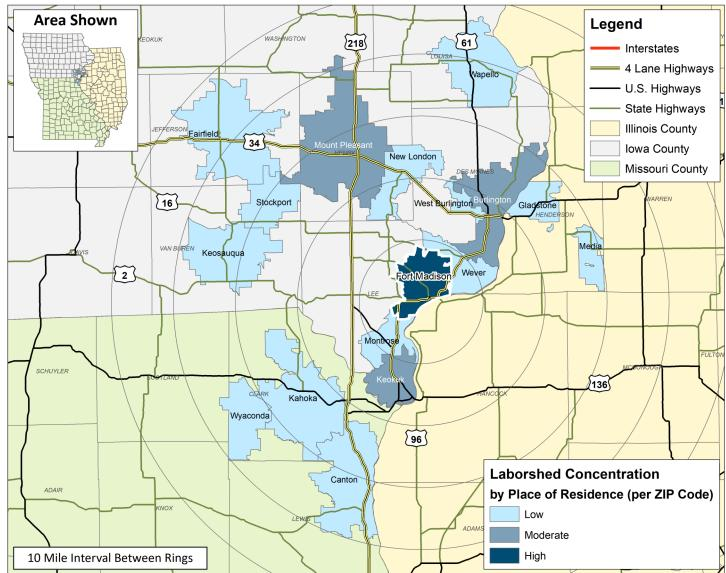
## LABOR CHARACTERISTICS FINANCIAL SERVICES



### FORT MADISON LABORSHED AREA

#### CONCENTRATION OF RESPONDENTS WITHIN THE LABORSHED AREA WITH TRANSFERABLE EXPERIENCE/SKILLS BY PLACE OF RESIDENCE



Workers who have transferable experience/skills in the industry are currently commuting an average of 10 miles one way for work. Those who are likely to change/accept employment are willing to commute an average of 18 miles one way for the right employment opportunity.

FOR MORE INFORMATION REGARDING THE FORT MADISON, IA LABORSHED, CONTACT:



Fort Madison Partners 614 7th Street Fort Madison, IA 52627 Phone: (319) 372-5471 | E-mail: info@fortmadison.com www.fortmadison.com

## LABOR CHARACTERISTICS 🔂 FINANCIAL SERVICES

#### **ESTIMATED AVAILABLE LABOR PER OCCUPATIONAL CATEGORY:**

- Accountants & Auditors 852
- Bill & Account Collectors - 215
- Bookkeeping, Accounting, & Auditing Clerks 853
- Compliance Officers 209
- Computer & Information Systems Managers 639
- Computer Programmers - 211
- Computer Systems Analysts 210
- Customer Service Representatives 428
- Financial Managers 208
- Information Security Analysts 427
- Insurance Claims & Policy Processing Clerks 217
- Insurance Sales Agents - 214
- Network & Computer Systems Administrators 213
- Personal Financial Advisors 426
- Software Developers, Systems Software 212
- Supervisors of Office & Administrative Support Workers 2,133
- Tellers 216

#### AN ESTIMATED TOTAL OF 7,883 PEOPLE IN THE LABORSHED AREA

#### **UNDEREMPLOYMENT** (*estimated*):

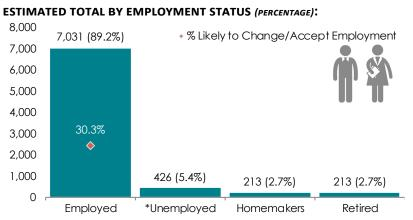
Mismatch of skills - 5.4% (60)

Low hours - 0.0%

**CURRENT BENEFITS:** 

Low income - 0.0% • Total - 5.4% (60)

(Individuals counted only once when estimating Total Underemployment.)



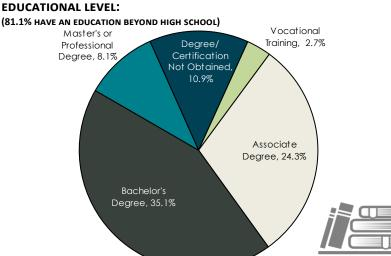
\*Employment status is self-identified by the survey respondent. The unemployment percentage does not reflect the unemployment rate published by the U.S. Bureau of Labor Statistics, which applies a stricter definition.

#### **EMPLOYMENT STATS:**

- 47.2% paid an hourly wage
- 94.6% are/were employed full-time
- 5.4% are/were employed part-time
- 0.0% are/were self-employed

#### 15.2% hold two or more jobs

Currently working an average of 43 hours/week



**TOP JOB SEARCH RESOURCES:** (For those seeking employment opportunities, by use.)

Internet - 76.5%

- www.indeed.com
- www.linkedin.com

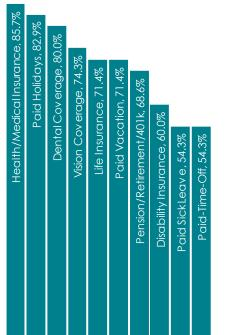


INRS

- www.monster.com IowaWORKS Centers - 44.1%
- Networking through friends, family or acquaintances - 38.2%
- Newspapers 26.5%

#### WORKPLACE FLEXIBILITY:

- (by percent of interest)
- Varied shifts 60.0%
- Cross-training 50.0%
- Job sharing 50.0%
- Job teams 30.0%
- Seasonal work 18.2%
- Temporary work 0.0%



#### **DESIRED BENEFITS:**

	Health Club Memberships, 60.0%
	Flextime, 60.0%
70.0%	Wellness Program, 70.0%
70.0%	Paid Vacation, 70.0%
Vision Cov erage, 80.0%	Vision Cov
Paid-Time-Off, 80.0%	Paid-Tir
Disability Insurance, 80.0%	Disability Insu
Dental Cov erage, 80.0%	DentalCov
Paid Holidays, 90.0%	
Health/Medical Insurance, 90.0%	Health/Med
Pension/Retirement/401k, 100%	Per

# LABOR CHARACTERISTICS

OCCUPATION	OCCUPATIONAL CODE	MEAN WAGE	ENTRY WAGE	EXPERIENCED WAGE	MEDIAN WAGE	MEAN ANNUAL SALARY
Accountants and Auditors	13-2011	\$29.45	\$18.88	\$34.74	\$26.29	\$61,265
Billing and Posting Clerks	43-3021	\$15.66	\$12.48	\$17.24	\$15.67	\$32,567
Bookkeeping, Accounting, and Auditing Clerks	43-3031	\$16.29	\$10.96	\$18.96	\$14.71	\$33,889
Compliance Officers	13-1041	\$23.40	\$16.73	\$26.74	\$19.32	\$48,676
Computer and Information Systems Managers	11-3021	\$57.24	\$35.86	\$67.92	\$54.90	\$119,051
Computer Network Support Specialists	15-1152	\$25.11	\$17.25	\$29.04	\$24.86	\$52,223
Computer Systems Analysts	15-1121	\$42.68	\$22.60	\$52.72	\$46.12	\$88,774
Credit Counselors	13-2071	\$16.31	\$13.44	\$17.74	\$16.09	\$33,927
Customer Service Representatives	43-4051	\$16.09	\$11.72	\$18.27	\$15.00	\$33,458
Financial Analysts	13-2051	\$31.30	\$17.07	\$38.41	\$23.08	\$65,099
Financial Managers	11-3031	\$50.35	\$29.68	\$60.68	\$40.80	\$104,724
First-Line Supervisors of Non-Retail Sales Workers	41-1012	\$29.20	\$23.44	\$32.08	\$29.04	\$60,744
First-Line Supervisors of Office and Administrative Support Workers	43-1011	\$25.12	\$15.40	\$29.99	\$23.45	\$52,257
Information Security Analysts	15-1122	\$24.03	\$21.94	\$25.08	\$22.72	\$49,990
Insurance Claims and Policy Processing Clerks	43-9041	\$22.82	\$15.60	\$26.44	\$20.75	\$47,474
Insurance Sales Agents	41-3021	\$26.33	\$13.12	\$32.93	\$18.42	\$54,763
Loan Interviewers and Clerks	43-4131	\$17.03	\$14.58	\$18.25	\$16.97	\$35,414
Loan Officers	13-2072	\$29.78	\$19.02	\$35.16	\$27.85	\$61,947
Network and Computer Systems Administrators	15-1142	\$34.20	\$24.92	\$38.85	\$33.96	\$71,146
Personal Financial Advisors	13-2052	\$17.85	\$8.10	\$22.73	\$14.45	\$37,130
Software Developers, Applications	15-1132	\$28.40	\$19.21	\$32.99	\$28.07	\$59,071
Tellers	43-3071	\$13.40	\$11.00	\$14.60	\$12.72	\$27,873

The 2019 Iowa Wage data for the Fort Madison Laborshed area was produced by the Labor Force & Occupational Analysis Bureau to provide communities local information on wages by occupation. The source of the wage and employment data is based on the May 2018 OES estimates. Additional occupational wage and employment data can be found at <u>www.iowalmi.gov/laborshed</u>.

